# PEC SHEET

# PPM-350C PON Power Meter







Feature(s) of this product is/are protected by US Patents 7,187,861, 7,995,915 and 8,861,953 and pending application(s); Chinese patent 200480022721.7; Chinese pending patent CN1102611497A; European Patent 1,673,881 and associated national entries in numerous European countries; German Utility Patent 202004021208.0; Russian Federation Patent 2,345,490; and/or Canadian Patent 2,541,838.

Unique workflow management for faster PON deployments

#### **KEY FEATURES**

Concurrent measurement of all PON signals\* anywhere on the network

Innovative workflow management for boosted test routine efficiency

Enhanced rugged and weatherproof design

Protected data format for guaranteed test result authenticity



#### THE FRONTRUNNER NOW RUNS EVEN FASTER

When FTTH was first deployed, EXFO was there to test it, namely by pioneering the concurrent upstream/downstream measurement technique via a pass-through connection. In fact, the EXFO-pioneered PPM-350 Series, which quickly established itself as the clear-cut leader in the PON power meter market—over 35000 units sold—has played an important part in major FTTH deployments worldwide.

Since then, we have developed our instrument even more to provide you with the best PON power meter to date. The PPM-350C enables quick, on-site testing of all PON signals, anywhere on the network. Its new workflow management capabilities and enhanced ruggedness will increase the efficiency of your daily deployment activities.

Moreover, its visual fault locator port allows for easy fiber identification and macrobend location. This handheld unit also features pass/warning/fail LED indicators with user-defined thresholds.

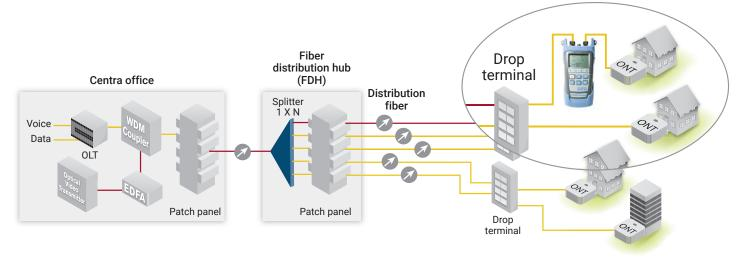


Figure 1. Typical use of a pass-through filter in a PON network.





#### RELIABLE PERFORMANCE, WHETHER THE ELEMENTS AGREE OR NOT

Thanks to its enhanced weatherproof design and intuitive user interface, and building on the strength of its predecessor (PPM-350B), the PPM-350C PON Power Meter establishes a new FTTx testing benchmark. It delivers fast, reliable results, even when used in cold, wet or windy conditions.

#### Easy-to-Access Data Storage

The unit's data storage capabilities provide ultimate flexibility. Transfer your data quickly and easily, store your test results for future reference and generate a wide range of FTTH reports. Moreover, the PPM-350C allows you to store up to 1000 test results, which are downloadable through its USB interface.



## Simultaneous Display of All PON Signals

The PPM-350C acts as a pass-through device, allowing the concurrent measurement and simultaneous display of all PON signals-voice, data and video. This patented, built-in technology facilitates service-activation testing and troubleshooting.



#### **Quick and Efficient Visual Inspection**

Whether to identify breaks, bends, faulty connectors or splices, as well as other causes of signal loss, the PPM-350C's optional visual fault locator (VFL) enables quick and easy troubleshooting. This valuable option helps you shorten time-to-restoration cycles and increase the productivity of your field crews.



#### **Automated Pass/Warning/Fail Assessment**

In addition to user-defined thresholds, EXFO's PON power meter offers pass/warning/fail LED indicators that allow you to clearly and quickly assess your network's power level. This user-friendly feature facilitates QoS verification.



#### Rugged and Weatherproof Design

Truly rugged and weatherproof, the PPM-350C is the ideal tool for technicians working outdoors. Its enhanced design also features a waterproof keyboard, port cover flaps and a protective cap.

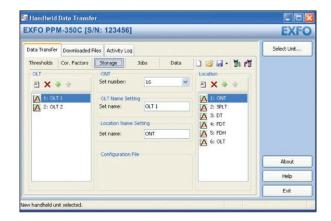




## UNIQUE WORKFLOW MANAGEMENT FOR FASTER DEPLOYMENTS

#### Ensure the Authenticity of Each Measurement

Eliminate guesswork with EXFO's comprehensive and easy-to-use data-storage interface designed with PON testing in mind. Test results can be stored and flagged per OLT, per ONT and even, per location. Then, they are stored in a protected data format, ensuring the authenticity of each measurement.



#### Customize Location Names, Inside and Outside

The computer interface allows easy customization of OLT, ONT and location names. Start testing right away; don't waste time naming files. This time-saving feature eliminates the risk of mistakes. Each file is named correctly so you don't have to worry about having to rename each file when you are back at the office.

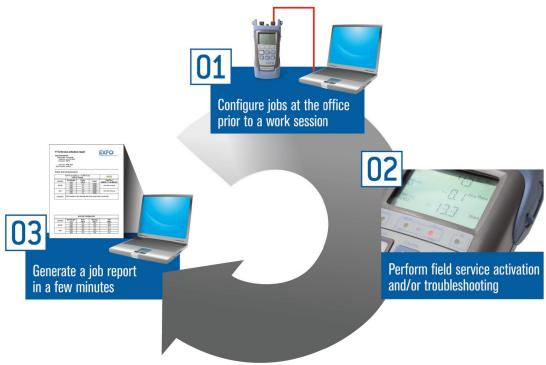






#### ELIMINATE WRONG DATA NAMING AND SPEED UP TEST ROUTINES

The PPM-350C features a Job Editor mode, which allows you to pre-configure upcoming jobs in the unit's memory. Once on location, you simply have to select the job ID, the ONT number and the location ID for quick data storage—making the need to carry your work schedule in the field a thing of the past. This is the best way to link results with customers/activations, also called jobs. It's as easy as 1-2-3:



Plus, even when the Job Editor mode is not configured, you can still store your results using generic names, for quick and efficient testing.

OLT ID: 02 Center ←→ ONT ID:22 [JOB ID: Roger]			.2	PASS		
Location	Wavelength (nm)	Power (dBm)	Status	Date/Time (MM/DD/YY HH:MM.SS)		
DROP	1310 1490 1550	0.9 -7.1 3.1	PASS PASS PASS	10/01/09 13:45:28	Intervice activation report  Job Information Report date: 100/27/2009 Customer: 18/17/3-4/507 Customer: 18/17/3-4/507	
ONT	1310 1490 1550	1.2 -7.4 3.4	PASS PASS PASS	10/01/09 13:54:32	Unit name. PRI 9 83 CC Serial number 248 93 C    Power level measurements	
Comment:	: ONT installed on the driveway side of the home close to side entry.			Location   Westerleigh   Speec   Status   Chart   Time   Chart   Cha		
					Comment ONT installed on the driveway side of the home chose to side entry.  APPUED THRESHOLDS Location Winvelength Pass Warring Fall	
					COMMON   Common   Column   C	



# SPECIFICATIONS a

CONFIGURATIONS		
	PPM-352C	PPM-353C
Two-port pass-through: all wavelengths	х	х
Downstream OLT signal (1490 nm)	Х	x
Downstream RF video signal (1550 nm)	х	
Upstream BPON ONT signal for up to 622 Mbit/s, as per ITU 983 (A, B, C)	Х	x
Upstream EPON and GPON ONT signal for up to 1.25 Gbit/s, as per ITU 984 and IEEE 802.3ah	х	х

FTTx MODE		
	PPM-352C	PPM-353C
Power measurement range-pass zone for continuous data stream (dBm) 1310 nm 1490 nm 1550 nm	8 to -40 12 to -40 25 to -40	8 to -40 12 to -40 N/A
Burst measurement capability	CO to ONT	CO to ONT
Burst measurement range <sup>b</sup> (dBm) 1310 nm	8 to −30	8 to −30
ORL <sup>e</sup> (dB) 1550 nm	55	55
Pass-through insertion loss <sup>b</sup> (dB)	1.5	1.5
Spectral passband (nm) 1310 nm 1490 nm 1550 nm	1260 to 1360 1480 to 1500 1539 to 1565	1260 to 1360 1480 to 1500 1539 to 1565
Power uncertainty b, c, d (dB)	0.5	0.5
Calibrated wavelengths (nm)	1310/1490/1550	1310/1490
Threshold sets	10 configurable threshold sets with threshold naming	10 configurable threshold sets with threshold naming

OPM MODE (BROADBAND CW)	
Power measurement range (dBm) 1310 nm 1490 nm 1550 nm	25 to -40 25 to -40 25 to -40
ORL <sup>e</sup> (dB) 1550 nm	55
Power uncertainty b, c, d (dB)	0.5
Calibrated wavelengths (nm)	1310/1490/1550

STAN	-		ᆲᆲᆲ	
		- A		

Quick reference guide, USB cable, wrist strap, protective cover for optical ports.

-					TY
- 1	100	174	~~	- 1	3 6 4

21 CFR 1040.10 AND IEC 60825-1:2007 CLASS 3R WITH VFL OPTION



GENERAL SPECIFICATIONS	
Size (H x W x D)	195 mm x 100 mm x 57 mm (7 $^{11}$ / $_{16}$ in x 4 in x 2 $^{1}$ /4 in)
Weight <sup>f</sup>	0.4 kg (0.9 lb)
Temperature Operating Storage <sup>f</sup>	−10 °C to 50 °C (14 °F to 122 °F) −40 °C to 70 °C (−40 °F to 158 °F)
Relative humidity	0% to 95% non-condensing
Autonomy <sup>b</sup> (hours) FTTx mode (burst) OPM mode (CW)	35 80
Number of ports	2
Warranty and recommended calibration interval (years) <sup>9</sup>	3

#### Notes

- a. At room temperature.
- b. Typical.
- c. Around -7 dBm, CW.
- d. At calibrated wavelengths.
- e. For APC connectors.
- f. Without batteries.
- g. Excluding connector wear.



#### ORDERING INFORMATION PPM-35XC-XX-XX Models Visual fault locator ■ ■ Connectors <sup>a</sup> PPM-352C = PON Power Meter, two ports, EA-EUI-28 = APC/DIN 47256 00 = Without visual fault locator extended range, BPON, EPON, GPON EA-EUI-89 = APC/FC narrow key VFL = With visual fault locator FTTx mode: 1310/1490/1550 nm EA-EUI-91 = APC/SC EA-EUI-95 = APC/E-2000PPM-353C = PON Power Meter, two ports, EA-EUI-98 = APC/LCextended range, BPON, EPON, GPON EI-EUI-28 = UPC/DIN 47256 EI-EUI-76 = UPC/HMS-10/AG FTTx mode: 1310/1490 nm EI-EUI-89 = UPC/FC narrow key EI-EUI-90 = UPC/ST EI-EUI-91 = UPC/SCEI-EUI-95 = UPC/E-2000Example: PPM-352C-VFL-EA-EUI-91 EI-EUI-98 = UPC/LC

#### Note

a. Same connectors for both ports.

EXFO Headquarters > Tel.: +1 418 683-0211 | Toll-free: +1 800 663-3936 (USA and Canada) | Fax: +1 418 683-2170 | info@EXFO.com | www.EXFO.com

EXFO serves over 2000 customers in more than 100 countries. To find your local office contact details, please go to www.EXFO.com/contact.

EXFO is certified ISO 9001 and attests to the quality of these products. EXFO has made every effort to ensure that the information contained in this specification sheet is accurate. However, we accept no responsibility for any errors or omissions, and we reserve the right to modify design, characteristics and products at any time without obligation. Units of measurement in this document conform to SI standards and practices. In addition, all of EXFO's manufactured products are compliant with the European Union's WEEE directive. For more information, please visit www.EXFO.com/recycle. Contact EXFO for prices and availability or to obtain the phone number of your local EXFO distributor.

For the most recent version of this spec sheet, please go to www.EXFO.com/specs.

In case of discrepancy, the web version takes precedence over any printed literature.

